

## The Chicago Neighborhood Energy Challenge



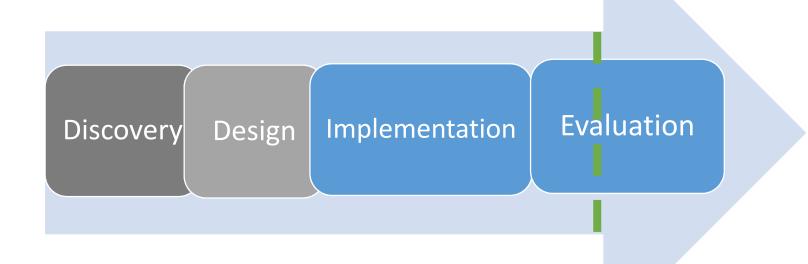
**Sponsor:** City of Chicago

Team members: Affordable Community Energy, Clique Studios, Delta Institute,

Enterprise Community Partners, Hispanic Housing Development Corporation and

The University of Chicago





### **Evaluation**





**7 Properties** 

14 Buildings

503 Units ±750 Residents

	Senior	Multi-family	# of Units
Buena Vista		1	36
Diversey Square Apts.	1	1	196
Jorge Hernandez		1	54
Las Moradas	1		80
North and Tallman I	1		54
North and Tallman II		1	24
Teresa Roldan Apartments	1		59

# The Buildings



Buena Vista Pre WWI



Diversey Square Pre WWI



Jorge Hernandez Pre WWI



Las Moradas 1983



North and Talman I 2007



North and Talman II Rehab 2007



Teresa Roldan Apartments 2004



























Participants: Individuals, Couples, Couples with Children, Seniors



Monthly				
Building	Award	#	Months	Total
Electricity	\$100	1	6	\$600
Gas	\$100	1	6	\$600
Water	\$100	1	6	\$600
Participation	\$100	1	6	\$600
			-	\$2,400

End of Competition					
Building	Award				
Grand Prize	\$25,000				
2nd Place	\$7,500				
3rd Place	\$3,500				
	\$36,000				

Individual	Award	#	Months	Total
Elec.	Certificates	7	6	\$219
Gas	Certificates			\$0
Green leader I Champion	Certificates			\$0
				\$219

Start of the Competition				
Building	Award	#	Months	Total
Participation Award (50% signed-up) LM, TR, DS, BV	\$500	4	1	\$2,000

Individual	Award
1st Place Electricity	\$200
2nd Place	\$100
1st Place Gas	\$200
2nd Place	\$100
Green Leader Award / Luncheon	\$150
	\$750

# **Engagement Achievements**

- √ 36 workshops + Kick-off event + Awards Ceremony
- √ Attendance total= 700 people
- ✓ Reached 50% participation



- √ 7 of 7 Properties experienced reductions in Water
- √ 6 of 7 Properties experienced reductions in Electricity
- √\$53,000 savings during the 6 months

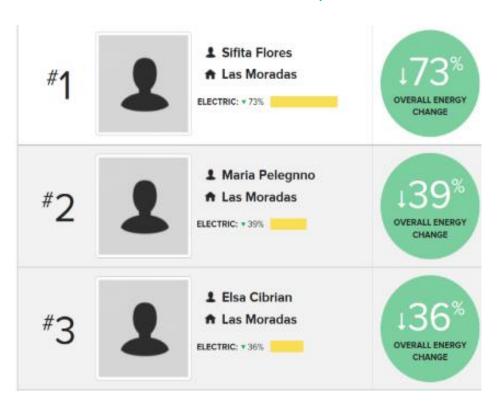


	Cumulative % Reduction (adj.)			Total Quantity Reduction			Total Dollar Reduction		
Building	elec	gas	water	elec	gas	water	elec	gas	water
jorge	-8%	-26%	-67%	-8577.73	-10897.7	-1231	\$ (1,013.76)	\$ (10,919.33)	\$ (3,898.17)
moradas	-1%	17%	-49%	-7172.11	6545.72	-680	\$ (847.64)	\$ 6,558.71	\$ (2,153.33)
teresa	-14%	-3%	-17%	-65076.9	-783.019	-83	\$ (7,691.15)	\$ (784.57)	\$ (262.83)
buena	-4%	-7%	-45%	-5794.22	-1455.62	-338	\$ (684.79)	\$ (1,458.51)	\$ (1,070.33)
diversey	-6%	-18%	-41%	-31652.8	-17856	-2057	\$ (3,740.90)	\$ (17,891.47)	\$ (6,513.83)
ntelderly	-16%	-5%	-34%	-38563	-1020.39	-251	\$ (4,557.59)	\$ (1,022.42)	\$ (794.83)
ntfamily	19%	4%	-38%	43003.8	375.333	-202	\$ 5,082.43	\$ 376.08	\$ (639.67)



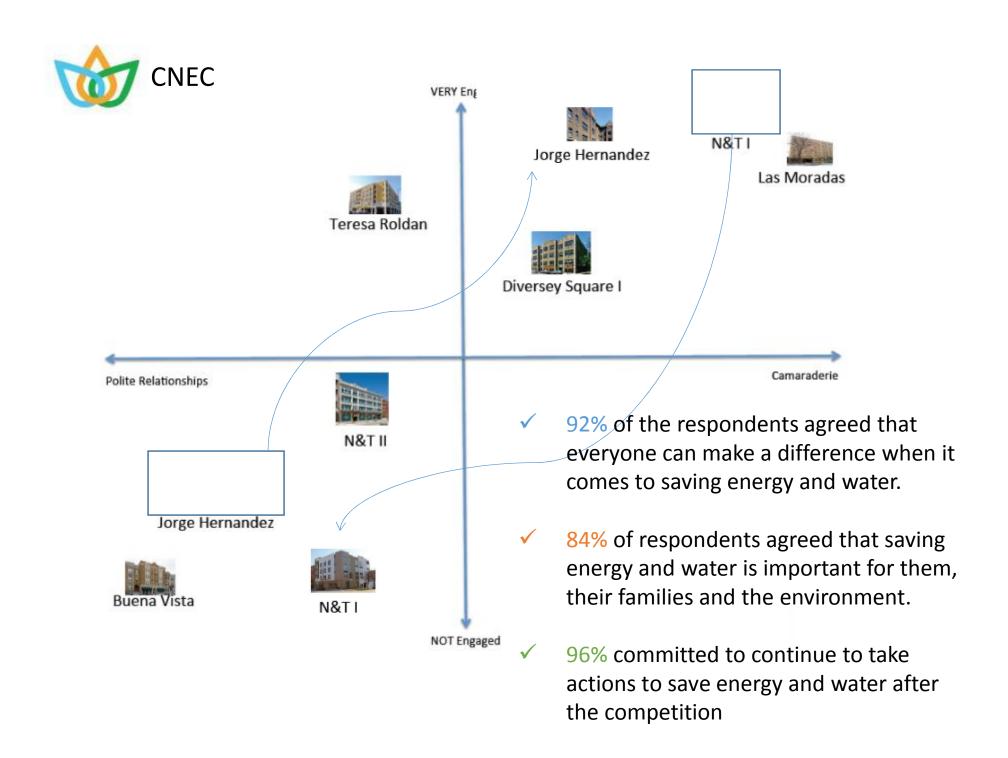
#### Individual Reduction Rates Range reached 40-70%

#### Las Moradas Apts.



#### Jorge Hernandez, Apts.







	Elderly	Family
Focus	<ul> <li>Well being of their grandchildren</li> <li>Already connect with resource conservation concepts</li> <li>Economic constraints</li> </ul>	<ul> <li>Well being of their children</li> <li>Health benefits</li> <li>Image</li> <li>Comfort</li> <li>Economic constraints</li> </ul>
Activities	<ul> <li>Gathering / connecting with others</li> <li>Parties</li> <li>Games</li> <li>Recognition</li> </ul>	<ul><li>Take home activities</li><li>Some gathering</li><li>Child-friendly meetings</li><li>Recognition</li></ul>
Special needs	<ul><li>Font size</li><li>Literacy rates</li><li>Primary language</li><li>Cheat sheets</li></ul>	<ul><li>Practical</li><li>Short</li><li>Child-led activities</li><li>Cheat sheets</li></ul>





## **Best Practices for Engagement**

- ✓ Engage and empower people as individuals and as a group, specially staff
- Provide ways for people to share their own experiences, tips and interests
- ✓ Be flexible: adapt and re-plan as needed
- ✓ Set goals and celebrate success



